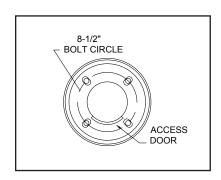
## 19"



Bolt circle: 8-1/2"

Anchor bolts: four 24"L x 3/4"OD Hook: 3" Projection: 3"

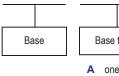
## Specifications

The SP01 series pole shall consist of a cast aluminum base and a shaft. The one-piece base shall be welded to the shaft. The two-piece base shall be secured to the shaft with stainless steel hardware. The base cover shall include a contoured cast aluminum door. All castings shall be formed true to pattern, with no warping or mold shifting.

A number of shaft styles are available: extruded, cast or formed, round or fluted, straight or tapered, aluminum or steel. Cast shafts shall be welded in and over the base. Other shafts shall have a cast or fabricated base plate of appropriate size welded to the the bottom of the shaft. Unless specified otherwise, all poles ship with four anchor bolts, with two nuts and two washers per bolt and with one steel template per every three poles.

The shaft shall include a Ø3"OD or Ø4" x 3"H tenon for luminaire mounting. All exposed metal parts shall receive baked-on smooth semi-gloss powder coat finish. Poles ship loose, with doors and tenons pre-assembled, all wrapped in a protective layer of paper, cardboard and shrink wrap.

## **SP01**



Base type

A one-piece two-piece

Shaft size

4 4"OD RS - round straight **5** 5"OD FS - fluted straight

> RT - round tapered FT - fluted tapered

Shaft style

A - aluminum

C - steel (not available with "FS" style) Tenon

Indicate A - 3"OD x 3"H pole height (standard) in feet **B** - 4"OD x 3"H

Height

X - non-standard (indicate size)

GFI - GFI receptacle LAB - less anchor bolts FLG - flag holder

Banner arms - see "Accessories" at the end of the catalog

Options

**BLK** - black

Color

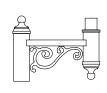
**GRN** - green **BRZ** - bronze

**GRY** - grey WHT - white

CTM - custom

**Suggested luminaire** and bracket styles





SA01-A

Sheridan Lighting Systems, Inc. T 905-369-0101 F 905-369-0102 sales@sheridansys.com www.sheridansys.com

