

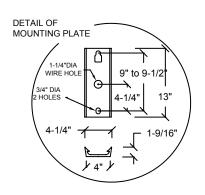
Specifications

The arm shall be SA35-_____ (specify configuration) arm, consisting of a bent arm welded onto a plate, equipped on the luminaire side with a cast aluminum fixture mounting adaptor with an integral 2" x 2" tenon.

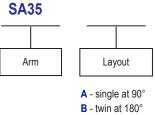
The arm shall be made of 2-7/8" OD, 3/16" thick aluminum extrusion welded onto extruded aluminum wall plate. The decorative scroll shall be made of 1-1/2" x 1/4" aluminum flat bar.

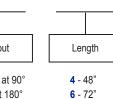
This arm is available in 4' and 6' length. Please specify when ordering.

Arms are not pre-wired and shall be wired by the contractor. Mounting hardware is not included.











GRN - green BRZ - bronze

GRY - grey

WHT - white CTM - custom

Suggested pole and luminaire combinations





SH90

Sheridan Lighting Systems, Inc. T 905-369-0101 F 905-369-0102 sales@sheridansys.com www.sheridansys.com

